# Orifice plate Model : F100

Spec. sheet no. FD01-01

#### Description

Orifice plates are widely used for flow measurement as they provide the simplest and the most economical means of flow detection. Orifice plates are available in the concentric type that the round opening (Bore) of the orifice plate is positioned concentrically with the center of the pipe and the opening edge (Bore edge) is available either in the concentric square edge type (Sharp, square edge type) or in the quadrant edge type (Round edge type). Orifice plates are also available in the eccentric type that the opening of the orifice is shifted from the center of the pipe. They also are available in the segmental type that the opening is a circular segment and the orifice is comparable to a partially opened gate valve.

## **Specification**

#### Orifice bore type

Concentric square edged orifice Quadrant edged orifice Eccentric orifice Segmental orifice

#### Flow calculation standards

ISO 5167-1 and 2 2003 AGA-3 ASME MFC-3M and 14M JIS Z 8762 BS 1042

#### **Flange ratings**

JIS 10, 16, 20, 30, 40, and 63K ANSI class 150, 300, 600, 900, 1,500 and 2,500 Lb

#### Pressure taps

Flange taps Corner taps Vena contract taps 1D and ½D (Radius) taps Pipe taps (2½D and 8D) Plate thickness 3, 6, 9 and 12 mm

Tab handle Welded to orifice plate

Plate material Standard : 304SS and 316L SS Non-standard : Monel, Hastelloy C, Titanium and etc.

#### Drain and vent hole

Per ASME recommendations Not drilled for orifice bores smaller than 25.4 mm

#### Markings

Upstream side of tab handle stamped "Upstream" and with bore type and size, line size, tag number and flange rating

#### Special markings

Special marking may be furnished to meet special requirement

### **Orifice plate application summary**

			Nominal line size				
Orifice type	Gas and vapor			Liquid	normally used		
	Clean	Clean Dirty Clean		Dirty	Viscous	JIS (mm)	ANSI (inch)
Concentric - Square edge	E	Х	E	0	Х	40 ~ 1,500	1½ ~ 60
Concentric - Quadrant edge	Х	Х	Е	0	E	40 ~ 250	1½ ~ 10
Eccentric - Square edge	0	0	0	E	X	100 ~ 350	4~14
Segmental - Square edge	0	0	0	Е	Х	100 ~ 350	4 ~ 14



# Main order

#### 1. Base model

F100 Orifice plate

#### 2. Туре

P1 Orifice plate

#### 3. Line size

JIS	mm	ANSI	inch	DIN	mm
J015	15A	A001	½B	D015	15A
J020	20A	A002	3⁄4B	D020	20A
J025	25A	A003	1B	D025	25A
J040	40A	A004	1½B	D040	40A
J050	50A	A005	2B	D050	50A
J065	65A	A006	2½B	D065	65A
J080	80A	A007	3B	D080	80A
J100	100A	A008	4B	D100	100A
J125	125A	A009	5B	D125	125A
J150	150A	A010	6B	D150	150A
J200	200A	A011	8B	D200	200A
J250	250A	A012	10B	D250	250A
J300	300A	A013	12B	D300	300A
J350	350A	A014	14B	D350	350A
J400	400A	A015	16B	D400	400A
J450	450A	A016	18B	D450	450A
J500	500A	A017	20B	D500	500A
J600	600A	A018	24B	D600	600A
J700	700A	A019	28B	D700	700A
J800	800A	A020	32B	D800	800A
J000	1,000A	A021	40B	D000	1,000A
XXXX	Other				

#### 4. Bore type

- **C** Concentric edge
- E Eccentric
- Q Quadrant edge
- S Segmental

#### 5. Flange rating

JIS		ANSI		DIN	
J010	JIS 10K	A010	ANSI 150 Lb	P010	PN 10
J016	JIS 16K	A020	ANSI 300 Lb	P016	PN 16
J020	JIS 20K	A030	ANSI 600 Lb	P025	PN 25
J030	JIS 30K	A040	ANSI 900 Lb	P040	PN 40
J040	JIS 40K	A050	ANSI 1,500 Lb		
J063	JIS 63K	A060	ANSI 2,500 Lb		





# **Ordering information**

## 6. Material

- **4** 304SS
- 6 316L SS
- H Hastelloy-C
- M Monel
- O Other

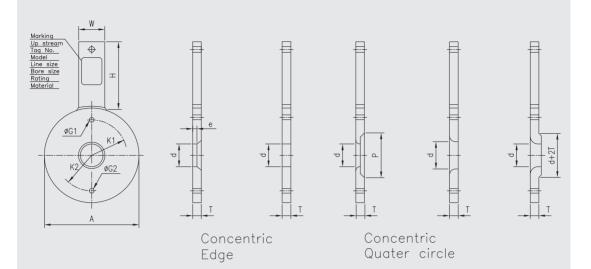
#### 7. Drain / vent

- D Drain (Not drilled for orifice bores smaller than 25.4 mm)
- V Vent (Not drilled for orifice bores smaller than 25.4 mm)
- N None

## 8. Options

- O Other
- N None

# Dimension



*	d,	K1,	K2,	G1,	G2	:	Reter	to	Specification	Sheet	
---	----	-----	-----	-----	----	---	-------	----	---------------	-------	--

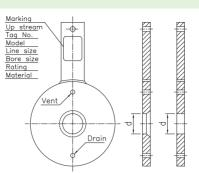
unit : mm

Nominal Dia			Plate	Plate THK'	Edge	Tap Handle				
Did	150#	300#	600#	900#	1500#	2500#	Т	е	W	Н
1/2B	47.8	53.8	53.8	63.6	63.6	69.9	3.0	-	25	95
3/4B	57.3	66.7	66.7	69.9	69.9	76.3	3.0	-	25	95
1B	66.5	73.0	73.0	79.4	79.4	85.8	3.0	0.5	25	95
1-1/2B	85.8	95.3	95.3	98.6	98.6	117.5	3.0	0.5	25	95
2B	104.6	111.1	111.1	142.8	142.8	146.1	3.0	0.5	25	95
2-1/2B	123.6	130.4	130.4	165.1	165.1	168.3	3.0	0.5	25	95
3B	136.6	149.1	149.1	168.3	174.6	196.9	3.0	1.0	25	95
4B	174.6	181.0	193.7	206.4	209.6	235.0	3.0	1.0	38	120
5B	197.0	216.0	241.5	247.7	260.4	279.5	3.0	1.5	38	120
6B	222.5	250.7	266.7	288.9	282.6	317.5	3.0	1.5	38	120
8B	279.5	308.0	320.7	358.8	352.4	387.4	3.0	1.5	38	120
10B	339.8	361.9	400.1	435.0	435.0	476.5	6.0	-	38	140
12B	409.8	422.3	457.3	498.5	520.7	549.5	6.0	-	38	140
14B	450.6	485.8	492.2	520.0	577.9	-	6.0	-	38	140
16B	514.1	539.8	565.2	574.7	641.4	-	6.0	-	38	160
18B	549.4	597.0	612.8	637.9	704.9	-	9.0	-	38	160
20B	606.4	654.1	682.6	698.5	755.7	-	9.0	-	38	190
22B	660.5	704.9	733.5	_	_	_	9.0	-	38	190
24B	617.8	774.7	790.6	838.2	901.7	-	9.0	-	38	190



## **Concentric orifice plate**

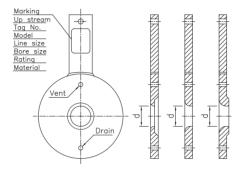
Simple-structured with high precision, this orifice plate can be easily mounted and dismounted. In strict conformance with applicable standards, it is precisely finished to have required shape, size, surface, roughness and flatness. For differential pressure measurement, it is combined with flange taps, vena contract taps or corner taps.



# Quadrant edge orifice plate

The inlet edge of the bore of this orifice plate is rounded with a radius of a quarter circle. This orifice plate is principally used for measuring flow rates of low reynolds numbers.

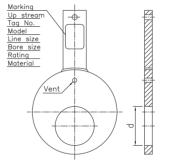
Flange taps or corner taps are used.



### **Eccentric orifice plate**

For liquids containing solid particles that are liable to settle, or for vapors liable to deposit water condensate, this orifice plate is installed with its eccentric bore bottom flush with the bore bottom of the piping, so that the sedimentation of such inclusions is avoided, Likewise, for gases or vapors, it may be installed with its eccentric bore top flush with the bore top of the piping to avoid the stay of gas or vapor in its vicinity.

Flange taps or vena contract taps are used with.



## Segmental orifice plate

The vertical section of the bore of this orifice plate is a semicircle to perform the same function as the eccentric orifice plate. Used for the similar purposes. Flange taps or vena contract taps are employed to take out fluid pressures.

