JNOX NO₂ to NO Sample Gas Converter



- · Extractive gas analysis
- · Emission (CEMS) and process monitoring
- Conversion of NO₂ to NO for NO_x-measurement
- · Enables the use of infrared analyzers
- For dry sample gases with unheated inlet or for hot and humid sample gase with heated inlet

BENEFITS

- Variable applicable due to different housing and equipment versions
- Long lifetime of the converter cartridge of approx. 10⁶ ppmh NO₂
- · High conversion ratio
- · Fast response time due to low dead volume
- No CO-Emission with molybdenum containing converter filling material
- · High flow performance
- · Low cross sensitivities

FEATURES

- · In 19" wall mounting or portable housing
- Efficiency of converter > 96 %
- · Digital temperature indication and status LEDs
- Status contact
- Conversion material carbon or metallic (molybdenum containing)
- Model with unheated or heated bypass connection upstream conversion for additional measurements or fast response times
- Model with local or remote controllable unheated 2/3-way solenoid valve to bypass the converter cartridge for calibration or test gas feeding





Gas Sampling Probes

Heated Sample Lines

> Sample Gas Coolers

Condensate Treatment

Accessories

Gas Conditioning Systems

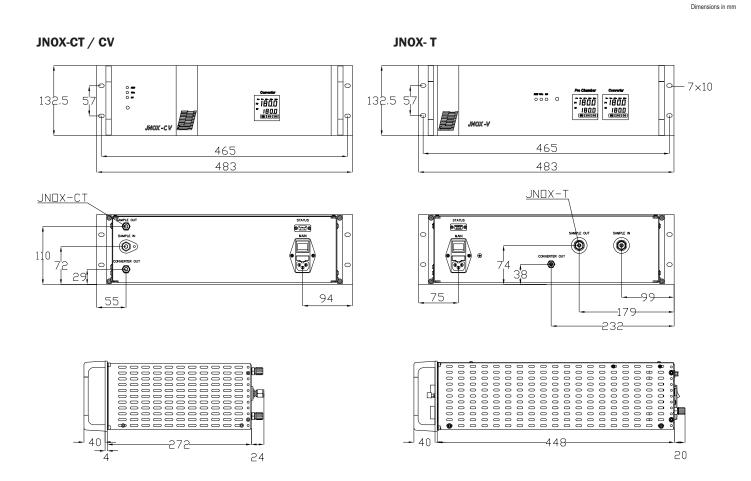
Sample Gas Converters

TECHNICAL DATA

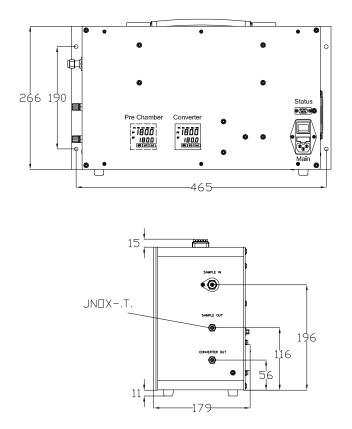
Model	JNOX-CT	JNOX-CV	JNOX-T							
Description	NO ₂ to NO sample gas converter for NO _x measurements									
With heated sample gas inlet	no	yes								
With bypass in the sample gas inlet	yes	no	yes							
With bypass of converter cartridge	no	yes	no							
	Operation									
Operating temperature carbon cartridge**	400 °C									
Operating temperature metallic cartridge (molybdenum containing)	380 °C									
Gas flow carbon cartridge**	30 to 90 NI/hr (45 to 60 NI/hr recommended)									
Gas flow metallic cartridge	max. 60 Nl/hr									
NO ₂ carbon cartridge	up to 1,000 ppm application dependent									
Permitted NO ₂ concentration metallic cartridge	application dependent									
Life time carbon cartridge*	up to 10 ⁶ ppmh NO ₂ application dependent									
Life time metallic cartridge	application dependent									
Converter efficiency	> 96 %									
Ambient temperature	+5 °C to +40 °C									
Operating pressure	max. 2 bara									
Ready for operation	< 30 min									
Temperature heated inlet	160 °C									
	Construction									
Mounting		19" rack								
Dimensions over all (W x H x D)	483 x 133	483 x 133 x 472								
Weight	ca.	ca. 12 kg								
Housing	19", sheet steel, 1,5 mm, galvanised									
Front plate	aluminium, natural anodised									
Connection sample gas inlet	SS316 fitting, 6 mm									
Connection converter outlet	PVDF fitting, DN 4/6 mm									
Connection sample gas outlet	PVDF fitting, DN 4/6		SS316 fitting, 6 mm							
Approvals / signs		CE								
	Electrics									
Power supply	230 VAC 50/60 Hz or 115 VAC 50/60 Hz ±10 %									
Power consumption (depending on configuration)	260 to 425 VA									
Power connection	IEC device socket / CEE 7/7 to IEC plug, 2 m cable									
Fusing (in IEC device socket)	lead fuse T5A									
Protection class	IP 20 (EN 60529)									
On time	100 %									
Temperature alarm limits	+20 K (converter) / +10 K (heated inlet)									
Alarm delay	0,5 s volt free changeover contact									
Status relay	max. 48 VAC / 0,5 A; min. 5 VADC 5 mA									
Switching capacity relay										
Connection status relay / external	DB9-plug make contact volt free 24 VDC / 2 A									
Status contact bypass valve	make contact volt free 24 VDC / 2 A									
Status contact local / external	m	iake contact voit free 24 VDC / 2	A							

* ... in case of perfect sample gas conditioning
** a downstream filter is recommended
The above listed converter models are also available as portable version in aluminium housing or in wall mounting housing (see also table order codes on page 4)

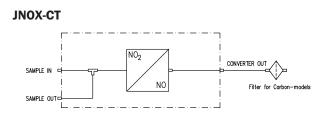
DIMENSIONS

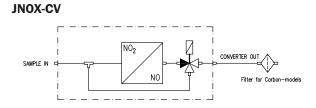


JNOX-CTW / CVW / TW / CTP / CVP / TP in portable (P) or wall mounting housing (W)

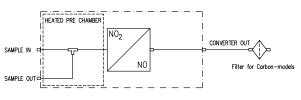


GAS FLOW DIAGRAMS





JNOX-T



ORDER CODE

JNOX-

Model	-CT/C	-CT/M	-cv/c	-CV/M	-T/C	-T/M	-CTW/C	-CTW/M	-cvw/c	-CVW/M	-TW/C	-TW/M	-CTP/C	-CTP/M	-CVP/C	-CVP/M	-TP/C	-TP/M
Unheated sample gas inlet	х	Х	Х	Х			Х	Х	Х	Х			Х	Х	Х	Х		
Heated sample gas inlet					х	х					х	х					х	х
Bypass (T)	Х	Х			Х	Х	Х	Х			Х	Х	Х	Х			Х	Х
Solenoid valve (V)			Х	Х					Х	Х					Х	Х		
Converter material carbon (/C)	х		х		х		х		Х		х		Х		х		х	
Converter material metallic (/M)		Х		Х		Х		Х		Х		Х		Х		Х		х
19" housing	Х	Х	Х	Х	Х	Х												
Wall mounting housing (W)							Х	Х	Х	Х	Х	Х						
Portable housing (P)													Х	Х	Х	х	Х	х
Order code x = 0 : 230 VAC x = 1 : 115 VAC	17.20x40	17.20x42	17.20x50	17.20x52	17.30x00	17.30x01	17.21x40	17.21x42	17.21x50	17.21x52	17.31x00	17.31x01	17.22x40	17.22x42	17.22x50	17.22x52	17.32x00	17.32x01

