

ISA-PLAN® // HIGH LOAD AND BRAKING RESISTORS

BRQ // SIZE 7063 (METRIC)



Applications

- _ Braking resistor
- _ Charging resistor
- _ Current limiting resistor

Features

- _ 300 W power rating
- _ 3 kW pulse power for 1 s
- Overall thickness compatible to Econopack
- _ Thick Cu-substrate as heatsink for pulse power
- _ Flying leads and pin connectors available
- L flying leads with silicone insulation
- M copper wire with teflon insulation (UL-listed)
- K pin connector
- Protection type IP 54



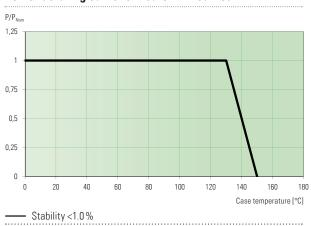
not for new designs end of life _ RoHS 2011/65/EU compliant

Technical data

Resistance values *	Ohm	1 to 300	
Tolerance	%	10	
Applicable temperature range	°C	-50 to +150	
Power rating	W	300 (heatsink mounted)	
Max. pulse power		3 kW at $t_p = 1 \text{ s}$ ($t_{off} > 10 \text{ s}$ and $T_G = 80 ^{\circ}\text{C}$)	
Internal heat resistance (R _{thi})	K/W	< 0.05	
Operating voltage	VAC / VDC	750 / 1000	
Dielectric withstanding voltage	VAC	2500	
Stability (Nominal load) deviation after 1000h, Cu-substrate		<1.0 % (Cu-substrate = 130 °C)	

^{*} See all standard values and versions on page 2

Power derating curve for heatsink mounted BRQ



ISA-PLAN® // HIGH LOAD AND BRAKING RESISTORS



BRQ // SIZE 7063 (METRIC)

Available standard resistance values and tolerances*

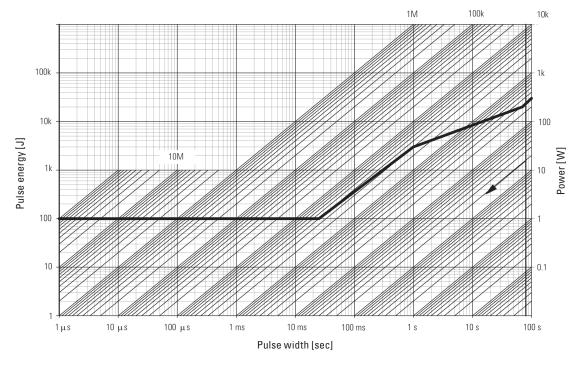
Resistance values	Version		
	K	L	M
1R00		✓	
2R50		✓	✓
10R0		✓	
22R0		✓	✓
47R0	✓	✓	✓
100R		✓	
125R		✓	✓
150R		✓	✓
200R	✓	✓	
300R	✓		

^{*} Further values on request

Ordering code



Maximum pulse energy respectively pulse power for permanent operation



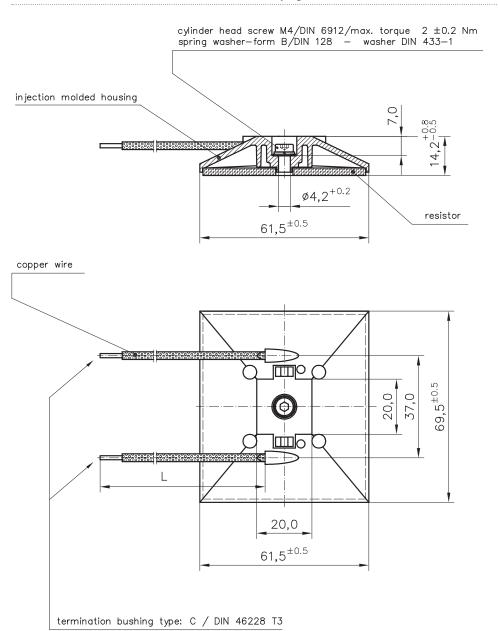
Maximum pulse energy / power versus pulse length.

^{✓ =} available



BRQ // SIZE 7063 (METRIC)

Mechanical dimensions [mm], version (L/M) with flying leads



Z-YK-162a

Copper wire:

Version L: copper wire with silicone rubber insulation 1.5 mm 2 L=275 ± 10 mm

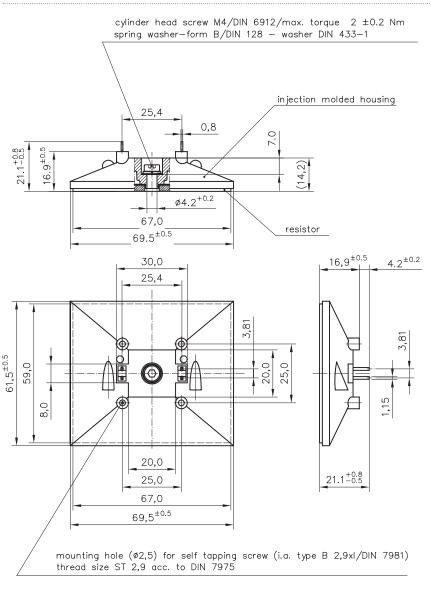
Version M: copper wire with teflon insulation FEP-TE, AWG 18 (1.0 mm²) L=325 ±10 mm

ISA-PLAN® // HIGH LOAD AND BRAKING RESISTORS



BRQ // SIZE 7063 (METRIC)

Mechanical dimensions [mm], version (K) with pin connectors



Z-YK-178a

Type with pin connectors, overall thickness compatible to Econopack

Disclaimer // All products, product specifications and data are subject to change without notice.

The product specifications do not expand or otherwise modify Isabellenhütte's terms and conditions of sale, including but not limited to, the warranty expressed therein. Isabellenhütte makes no warranty, representation or guarantee other than as set forth in its terms and conditions of sale.

Information provided in datasheets and/or specifications may vary from actual results in different applications. Any statements made by Isabellenhütte regarding the suitability of products for certain types of applications are based on its knowledge of typical requirements that are often placed on its products. It is the customer's responsibility to validate that a particular product with the properties described in the product specification is suitable for use in the application intended.

No license, express or implied, or otherwise, to any intellectual property rights is granted by this document.

Any and all liability arising out of the application or use of any product shall be as set forth in Isabellenhütte's terms and conditions of sale.

